



ISO 11359-1/-2

ISO 11359-1/-2

ISO 22007-2

ISO 22007-4

Crastin® SK615SF NC010

THERMOPLASTIC POLYESTER RESIN

Common features of Crastin® thermoplastic polyester resin include mechanical and physical properties such as stiffness and toughness, heat resistance, friction and wear resistance, excellent surface finishes and good colourability. Crastin® thermoplastic polyester resin has excellent electrical insulation characteristics and high arc-resistant grades are available. Many flame retardant grades have UL recognition (class V-0). Crastin® thermoplastic polyester resin typically has high chemical and heat ageing resistance.

The good melt stability of Crastin® thermoplastic polyester resin normally enables the recycling of properly handled production waste. If recycling is not possible, we recommend, as the preferred option, incineration with energy recovery (-24 kJ/g of base polymer) in appropriately equipped installations. For disposal, local regulations have to be observed.

Crastin® thermoplastic polyester resin typically is used in demanding applications in the electronics, electrical, automotive, mechanical engineering, chemical, domestic appliances and sporting goods industry.

Crastin® SK615SF is a 30% glass fiber reinforced, low viscosity polybutylene terephtalate for injection moulding. It has high flow characteristics and is specifically suitable for . It is laser markable.

Product information Resin Identification	PBT-GF30		ISO 1043
Part Marking Code	>PBT-GF30<		ISO 11469
Rheological properties			
Melt volume-flow rate Temperature	19 250	cm³/10min °C	ISO 1133
Load	2.16	kg	
Intrinsic viscosity	0.7		ISO 307, 1628
Moulding shrinkage, parallel	0.3		ISO 294-4, 2577
Moulding shrinkage, normal	1.1	%	ISO 294-4, 2577
Typical mechanical properties			
Tensile modulus	9900	MPa	ISO 527-1/-2
Tensile stress at break, 5mm/min	145	MPa	ISO 527-1/-2
Tensile strain at break, 5mm/min	2.5	%	ISO 527-1/-2
Charpy impact strength, 23°C	60	kJ/m²	ISO 179/1eU
Charpy impact strength, -30°C	30	kJ/m²	ISO 179/1eU
Charpy notched impact strength, 23°C	9	kJ/m²	ISO 179/1eA
Poisson's ratio	0.34		
Thermal properties			
Melting temperature, 10 °C/min	223	°C	ISO 11357-1/-3
Glass transition temperature, 10°C/min		°C	ISO 11357-1/-3
Temperature of deflection under load, 1.8 MPa	205		ISO 75-1/-2

Printed: 2025-05-30 Page: 1 of 8

30 E-6/K

80 E-6/K

0.28 W/(m K)

1730 J/(kg K)

Revised: 2025-04-22 Source: Celanese Materials Database

Coefficient of linear thermal expansion

Thermal conductivity of melt

Specific heat capacity of melt

Coefficient of linear thermal expansion (CLTE),

(CLTE), parallel

normal





THERMOPLASTIC POLYESTER RESIN

F	lan	าท	າລ	hi	litv
	ıaıı	ш	ıa	IJΙ	ιιιγ

Burning Behav. at 1.5mm nom. thickn.	HB cla	ass	IEC 60695-11-10
Thickness tested	1.5 mm	m	IEC 60695-11-10
Burning Behav. at thickness h	HB cla	ass	IEC 60695-11-10
Thickness tested	3 mm	m	IEC 60695-11-10
Oxygen index	19 %		ISO 4589-1/-2
Glow Wire Flammability Index, 3.0mm	700 °C		IEC 60695-2-12
Glow Wire Ignition Temperature, 3.0mm	775 °C		IEC 60695-2-13
FMVSS Class	В		ISO 3795 (FMVSS 302)
Burning rate, Thickness 1 mm	<80 mm	m/min	ISO 3795 (FMVSS 302)

Electrical properties

Relative permittivity, 100Hz	4.1	IEC 62631-2-1
Relative permittivity, 1MHz	3.9	IEC 62631-2-1
Dissipation factor, 100Hz	20.6 E-4	IEC 62631-2-1
Dissipation factor, 1MHz	173 E-4	IEC 62631-2-1
Volume resistivity	>1E13 Ohm.m	IEC 62631-3-1
Surface resistivity	1E14 Ohm	IEC 62631-3-2
Electric strength	39 kV/mm	IEC 60243-1
Comparative tracking index	375	IEC 60112

Physical/Other properties

Humidity absorption, 2mm	0.15 %	Sim. to ISO 62
Water absorption, 2mm	0.35 %	Sim. to ISO 62
Density	1530 kg/m³	ISO 1183
Density of melt	1360 kg/m ³	

Injection

Drying Recommended	yes	
Drying Temperature	120	°C
Drying Time, Dehumidified Dryer	2 - 4	h
Processing Moisture Content	≤0.04	%
Melt Temperature Optimum	240	°C
Min. melt temperature	235	°C
Max. melt temperature	260	°C
Mold Temperature Optimum	80	°C
Min. mould temperature	60	°C
Max. mould temperature	130	°C
Hold pressure range	≥60	MPa
Hold pressure time	3	s/mm
Back pressure	As low as	MPa
	possible	
Eiection temperature	. 177	°C

Printed: 2025-05-30 Page: 2 of 8





THERMOPLASTIC POLYESTER RESIN

Characteristics

Processing Injection Moulding

Delivery form Pellets

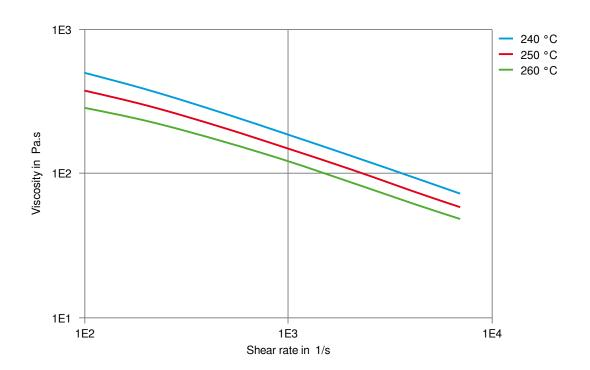
Additives Release agent

Automotive

OEM STANDARD

Mercedes-Benz DBL5403 PBT-GF30

Viscosity-shear rate



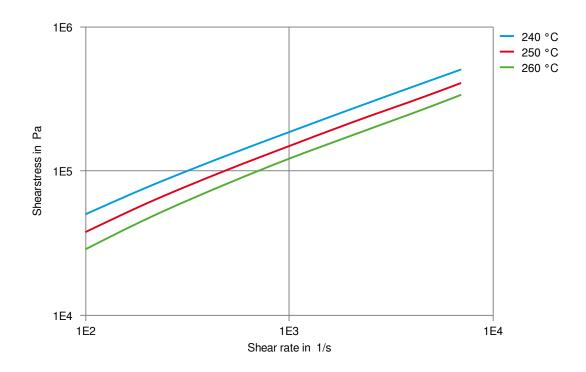
Printed: 2025-05-30 Page: 3 of 8





THERMOPLASTIC POLYESTER RESIN

Shearstress-shear rate



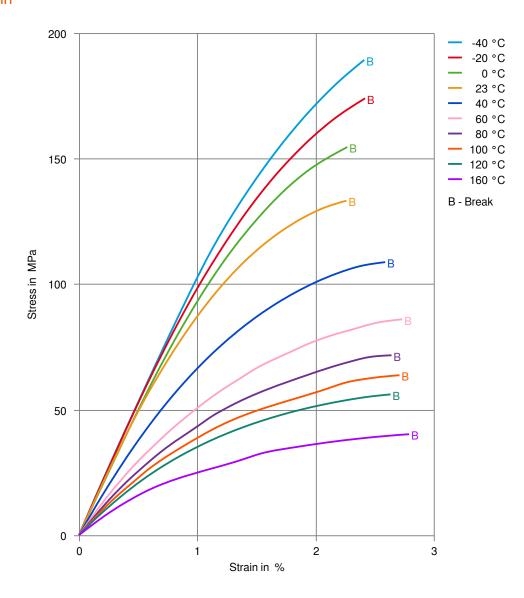
Printed: 2025-05-30 Page: 4 of 8





THERMOPLASTIC POLYESTER RESIN

Stress-strain



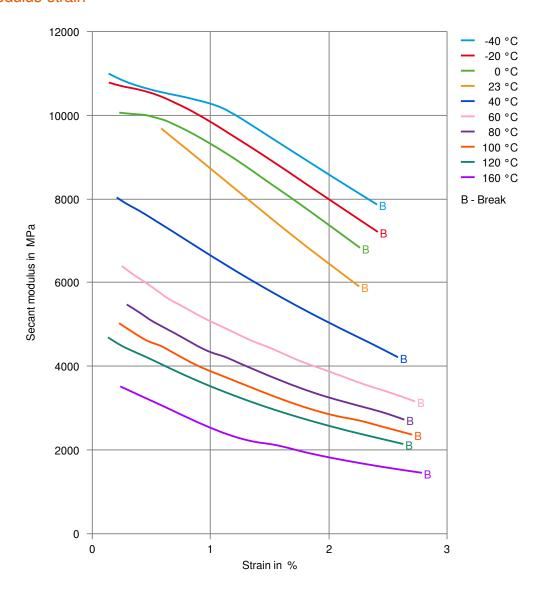
Printed: 2025-05-30 Page: 5 of 8





THERMOPLASTIC POLYESTER RESIN

Secant modulus-strain



Printed: 2025-05-30 Page: 6 of 8

(+) 18816996168 Ponciplastics.com



Crastin® SK615SF NC010

THERMOPLASTIC POLYESTER RESIN

Chemical Media Resistance

Acids

- ✓ Acetic Acid (5% by mass), 23°C
- ✓ Citric Acid solution (10% by mass), 23°C
- ✓ Lactic Acid (10% by mass), 23°C
- X Hydrochloric Acid (36% by mass), 23°C
- X Nitric Acid (40% by mass), 23°C
- X Sulfuric Acid (38% by mass), 23°C
- X Sulfuric Acid (5% by mass), 23°C
- X Chromic Acid solution (40% by mass), 23°C

Bases

- X Sodium Hydroxide solution (35% by mass), 23°C
- ✓ Sodium Hydroxide solution (1% by mass), 23°C
- ✓ Ammonium Hydroxide solution (10% by mass), 23°C

Alcohols

- ✓ Isopropyl alcohol, 23°C
- ✓ Methanol, 23°C
- ✓ Ethanol, 23°C

Hydrocarbons

- ✓ n-Hexane, 23°C
- ✓ Toluene, 23°C
- ✓ iso-Octane, 23°C

Ketones

✓ Acetone, 23°C

Ethers

✓ Diethyl ether, 23°C

Mineral oils

- ✓ SAE 10W40 multigrade motor oil, 23°C
- X SAE 10W40 multigrade motor oil, 130°C
- X SAE 80/90 hypoid-gear oil, 130°C
- ✓ Insulating Oil, 23°C

Standard Fuels

- X ISO 1817 Liquid 1 E5, 60°C
- ★ ISO 1817 Liquid 2 M15E4, 60°C
- X ISO 1817 Liquid 3 M3E7, 60°C
- X ISO 1817 Liquid 4 M15, 60°C
- ✓ Standard fuel without alcohol (pref. ISO 1817 Liquid C), 23°C
- ✓ Standard fuel with alcohol (pref. ISO 1817 Liquid 4), 23°C
- ✓ Diesel fuel (pref. ISO 1817 Liquid F), 23°C
- ✓ Diesel fuel (pref. ISO 1817 Liquid F), 90°C
- ➤ Diesel fuel (pref. ISO 1817 Liquid F), >90°C

Salt solutions

- ✓ Sodium Chloride solution (10% by mass), 23°C
- ✓ Sodium Hypochlorite solution (10% by mass), 23°C

Printed: 2025-05-30 Page: 7 of 8





THERMOPLASTIC POLYESTER RESIN

- ✓ Sodium Carbonate solution (20% by mass), 23°C
- ✓ Sodium Carbonate solution (2% by mass), 23°C
- ✓ Zinc Chloride solution (50% by mass), 23°C

Other

- ✓ Ethyl Acetate, 23°C
- X Hydrogen peroxide, 23°C
- X DOT No. 4 Brake fluid, 130°C
- ➤ Ethylene Glycol (50% by mass) in water, 108°C
- √ 1% nonylphenoxy-polyethyleneoxy ethanol in water, 23°C
- ✓ Water, 23°C
- X Water, 90°C
- ✓ Phenol solution (5% by mass), 23°C
- ✓ Urea solution (32.5% by mass), 23°C

Symbols used:

✓ possibly resistant

Defined as: Supplier has sufficient indication that contact with chemical can be potentially accepted under the intended use conditions and expected service life. Criteria for assessment have to be indicated (e.g. surface aspect, volume change, property change).

x not recommended - see explanation

Defined as: Not recommended for general use. However, short-term exposure under certain restricted conditions could be acceptable (e.g. fast cleaning with thorough rinsing, spills, wiping, vapor exposure).

Printed: 2025-05-30 Page: 8 of 8

Revised: 2025-04-22 Source: Celanese Materials Database

NOTICE TO USERS: Values shown are based on testing of laboratory test specimens and represent data that fall within the standard range of properties for natural material. These values alone do not represent a sufficient basis for any part design and are not intended for use in establishing maximum, minimum, or ranges of values for specification purposes. Colourants or other additives may processing conditions and environmental exposure. Other than those products expressly identified as medical grade (including by MT® product designation or otherwise), Celanese's products are not intended for use in medical or dental implants. Regardless of any such product designation, any determination of the suitability of a particular material and part design for any use contemplated by the users and the manner of such use is the sole responsibility of the users, who must assure themselves that the material as subsequently processed meets the needs of their particular product or use. To the best of our knowledge, the information contained in this publication is accurate; however, we do not assume any liability whatsoever for the accuracy and completeness of such information. The information contained in this publication should not be construed as a promise or guarantee of specific properties of our products. It is the sole responsibility of the users to investigate whether any existing patents are infringed by the use of the materials mentioned in this publication. Moreover, there is a need to reduce human exposure to many materials to the lowest practical limits in view of possible adverse effects. To the extent that any hazards may have been mentioned in this publication, we neither suggest nor guarantee that such hazards are the only ones that exist. We recommend that persons intending to rely on any recommendation or to use any equipment, processing technique or material mentioned in this publication should satisfy themselves that they can meet all applicable safety and health standards. We strongly recommend that users

© 2025 Celanese or its affiliates. All rights reserved. Celanese®, registered C-ball design and all other trademarks identified herein with ®, TM, SM, unless otherwise noted, are trademarks of Celanese or its affiliates. Fortron is a registered trademark of Fortron Industries LLC.